Review Article

Fatemeh Ghaffari-Saravi (MD) ^{1,2} Assie Jokar (MD) ^{2*}

Student Research Committee,
Mazandaran University of Medical
Sciences, Sari, Iran
Faculty of Persian Medicine,
Traditional and Complementary
Medicine Research Center,
Addiction Institute, Mazandaran
University of Medical Sciences,
Sari, Iran

* Correspondence:

Assie Jokar, Faculty of Persian Medicine, Traditional and Complementary Medicine Research Center, Addiction Institute, Mazandaran University of Medical Sciences, Sari, Iran

E-mail: a.jokar@mazums.ac.ir Tel: +98 1133244893

Received: 11 June 2023 Revised: 22 Sep 2023 Accepted: 11 Nov 2023 Published: 19 Oct 2024

Herbal remedies for hypothyroidism: A systematic review and meta-analysis

Abstract

Background: Combination of various medical schools with modern medicine is one of the appropriate methods for diagnosing and treating diseases. Considering the expanded use of herbal remedies, this study aimed to investigate herbal remedies for hypothyroidism.

Methods: Keywords related to medicinal plants and hypothyroidism were searched among titles and abstracts of papers published on PubMed, Web of Science, and Scopus to find relevant papers published until the end of 2022. The quality of the extracted papers was assessed using JADAD scale. The data collected from the papers included general information, demographic characteristics of the participants, sample size in each group, type and duration of the intervention, doses of the herbs or extracts, side effects, and the effects of the intervention on thyroid function tests. The I² index was used to measure the heterogeneity of the papers; if I² statistic was above 50% or under 50%, the results of the papers were combined using random effect or fixed effect methods, respectively.

Results: Five of the 301 papers extracted from the abovementioned databases were selected for systematic review and 4 for meta-analysis. Three of the papers were about the properties of *Nigella sativa*. The meta-analysis results showed that herbal medicines used in these papers significantly changed level of T4 (SMD=0.86 CI95%: 0.47-1.24), T3 (SMD=0.50 CI95%: 0.13-0.87), and TSH (SMD=-1.19 CI95%: -1.82-0.56) compared to placebo.

Conclusions: Herbal medicines improved the results of thyroid function tests; their effects on TSH, T3, and T4 were strong, moderate, and mild, respectively. *Keywords:* Herbal remedy, Extract, Hypothyroidism.

Citation:

Ghaffari-Saravi F, Jokar A. Herbal remedies for hypothyroidism: A systematic review and meta-analysis. Caspian J Intern Med 2025; 16(1): 1-8.

Hypothyroidism is a common disease of the endocrine glands caused by insufficient secretion of thyroid hormone (1). Its worldwide prevalence ranges from 7.3% to 11% (2-4), and its prevalence in Iran is also on the rise (5). In addition, hypothyroidism is 6 times more common in women than in men (6). This disease can cause a variety of symptoms such as weight gain, lethargy, dry, rough skin, hair loss or Hertoghe's sign, loss of appetite, constipation, hypersomnia, depression, memory impairment, anemia, menstrual disorders in women such as polymenorrhea or hypermenorrhea, and fertility disorders (6-8). Animal thyroid or its extract was used to control the symptoms of hypothyroidism from the 6th century to the early 20th century (3). Currently, physicians commonly prescribe levothyroxine for patients with hypothyroidism. However, this treatment fails to bring satisfactory results for some patients because it cannot properly control some symptoms such as weight gain, lethargy, mood disorders, and memory impairment (3, 7, 9-15). The combination of various medical schools with modern medicine is currently one of the appropriate methods for diagnosing and treating diseases (16).

Since the use of traditional and complementary medicine has considerably expanded around the world, the World Health Organization (WHO) has emphasized the revival of traditional medicine in different regions of the world over the last 3 decades (16). Researchers have examined the different types of complementary medicine such as biopsychosocial methods (9), acupuncture (17), traditional Chinese medicine (18, 19), yoga (20, 21), homeopathy (22, 23), and Ayurveda (24) to achieve the best treatment for patients with hypothyroidism. Considering the widespread use of herbal remedies and the paucity of comprehensive studies on herbal remedies for hypothyroidism, this systematic review and meta-analysis aimed to investigate herbal remedies for hypothyroidism.

Methods

This systematic review and meta-analysis investigated herbal remedies for hypothyroidism.

Strategy of search: The following keywords were searched among the titles and abstracts of papers published on PubMed, Web of Science, and Scopus to find the relevant papers published until October 22, 2023. ("herbal medicine" OR "herbal medicines" OR "plant extracts" OR" Plant Extract" OR plant OR plants OR "Chinese herbal medicines" OR "Chinese herbal medicine") AND (hypothyroidisms OR hypothyroidism OR "thyroid stimulating hormone deficiency" OR "TSH deficiency")

Selection of papers: After the extracted papers were analyzed in EndNote, their abstracts and then full texts were reviewed by two independent and blinded persons. Any disagreement between the reviewers was settled by discussion to reach a consensus.

Inclusion criterion: Clinical trials in English language about the use of herbs or their extract for the treatment of hypothyroidism were included in this study.

Quality assessment: The quality of the selected papers was assessed using the JADAD scale, which is a three-question checklist scored on a 5-point scale. The questions are as follows:

- Was the study described as randomized?
- Was the study described as double-blind?
- Was there any explanation concerning withdrawals or dropouts?

A score of 2 was assigned to each question if the paper described the method of randomization and blinding and that method was considered appropriate. If the method of randomization or blinding described in the paper was inappropriate, a score of 1 was given to each question. In addition, a score of 1 was assigned to papers that explained both the number and reasons for withdrawals and dropouts (25).

Data extraction: Two blinded persons independently extracted the required data from the papers and recorded them on a form designed for this purpose. Any disagreement between the reviewers was settled through discussion to reach a consensus. The extracted data included general information in the paper (title and authors), age and gender of participants, sample size in each group, type and duration of the intervention, doses of the herbs or extracts, side effects, and the effects of the intervention on thyroid function tests.

Data analysis: The data were statistically analyzed in Comprehensive Meta-Analysis Software (version 2.0). The I^2 index was used to measure the heterogeneity of papers; if the I^2 statistic was above 50% or under 50%, the results of papers were combined using random effect or fixed effect methods, respectively. In addition, a funnel chart was drawn to measure the publication bias.

Results

Five of the 301 extracted papers were entered into the systematic review (4 of them into the meta-analysis) (figure 1). Table 1 shows that 3 of the 5 clinical trials selected for the systematic review were about the properties of Nigella sativa. The drugs were administered in doses from 0.6 to 4 g per day, and the duration of most studies was 8 weeks. The papers reported no serious side effects and the mild side effects included nausea, fever, and headache. In addition, the quality assessment of the papers indicated that most of them received an acceptable score in terms of randomization and report of withdrawals or dropouts (figure 2). The metal-analysis results demonstrated that the herbal medicines used in these papers significantly increased the T4 level compared to the placebo (SMD=0.86 CI95%: 0.47-1.24) (figure 3). In addition, the funnel chart indicated no publication bias (figure 4). The metal-analysis results also showed that the herbal medicines significantly increased the T3 level compared to the placebo (SMD=0.50 CI95%: 0.13-0.87) (figure 5). The funnel chart indicated no publication bias (figure 6). The metal-analysis results also demonstrated that the herbal medicines significantly reduced the TSH level compared to the placebo (SMD=-1.19 CI95%: -1.82-0.56) (figure 7). The funnel chart indicated no publication bias (figure 8).

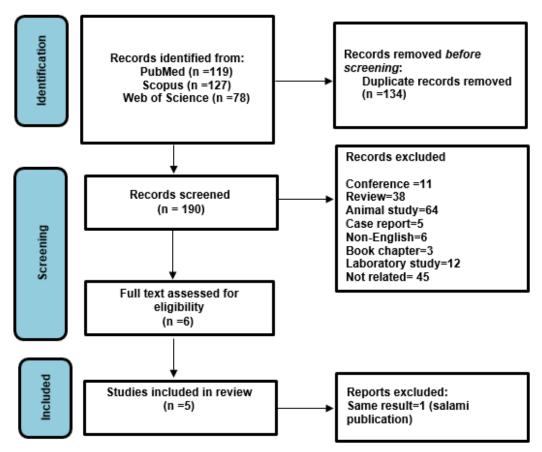


Figure 1. The PRISMA flowchart of the papers selected for the systematic review and meta-analysis

Author	Year	Plant (Part)	Sample size in intervention group	Sample size in placebo group	Side effect	Duration (week)	Dose (g/day)	Mean (SD) age in intervention group	Mean (SD) age in placebo group	Quality Assessm ent score
Tekieh, M. F. (a*) (26)	2019	Nigella sativa (Seeds)	7	3	not reported	8	4	46 (9.87)	40.67 (12.42)	3
Tekieh, M. F. (b*) (26)	2019	Nigella sativa (Seeds)	11	9	not reported	8	4	43.42 (10.24)	42.7 (11.33)	3
Sharma, A. K. (27)	2018	Ashwagandha (Root)	25	25	fever, asthenia, cough, headache	8	0.6	35.56 (7.95)	35.08 (9.56)	5
Tajmiri, S. (28)	2016	Nigella Sativa (Seeds)	20	20	itching and nausea	8	2	35.7 (8.18)	33.95 (8.72)	4
Ashraf, H. (29)	2022	Ginger (Rhizome)	27	26	no	4	1	42.44 (8.48)	38.42 (7.86)	5
Alam, M. A. (30)	2021	Moringa oleifera Lam (leaf)	8	-	no	6	10	33.5 (11.77)	-	1

Table 1. Characteristics of the papers selected for the systematic review

a: Anti-TPO levels <40 UI/mL, b: Anti-TPO levels >40 UI/mL.




Figure 2. Quality of the papers selected for the systematic review

tudy name	Statistics for each study								Std diff in means and 95% CI				
	Std diff in means	Standard error	Variance	Lower limit	Upper limit	Z-Value	p-Value						
ěkieh, M.F. (a) 2019	3.000	0.962	0.926	1.114	4.886	3.117	0.002					\rightarrow	
akieh, M.F. (b) 2019	0.2.04	0.451	0.203	0.679-	1.087	0.453	0.651				-		
h arma, A.K. 2018	1.160	0.306	0.093	0.561	1.759	3.794	0.000			-			
āj miri, S. 2016	0.619	0.324	0.105	-0.015	1.254	1.913	0.056			-	┣		
	0.860	0.195	0.038	0.477	1.242	4,404	0.000			•	•		
								-4.00	-2.00	0.00	2.00	4.00	
									Favours A		Favours B		

Figure 3. Forest plot of the effects of the herbal medicines on FT4 level in patients with hypothyroidism

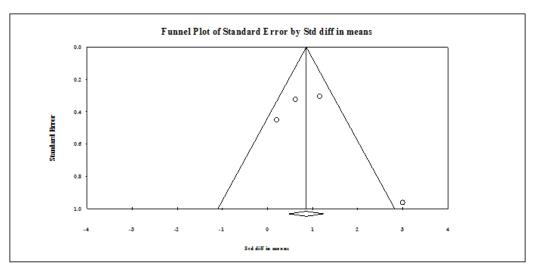


Figure 4. Publication bias chart of the effects of the herbal medicines on FT4 level in patients with hypothyroidism

tu dy name			Statistics :	for each s	Sul diffium eaus and 95% CI							
	Std diff in means	Standard error	Variance	Lower limit		Z-Value	p-Value					
Bakieah, M. F. (a) 2019	0.855	0.716	0.513	0.549-	2.258	1.194	0.233			_	—	
bkrieb, M. F. (b) 2019	0.049	0.450	0.2.02	0.832-	0.930	0.109	0.913					
harma, A.K. 2018	0.675	0.291	0.085	0.105	1.245	2.321	0.020			-	ŀ	
lajmini, S. 2016	0.464	0.3 20	0.103	0.164-	1.092	1.447	0.148			-	-	
	0.506	0.187	0.035	0.139	0.874	2.700	0.007			•	•	
								-4.00	-2.00	000	2.00	4.0
									Favours A		Favours B	

Figure 5. Forest plot of the effects of the herbal medicines on FT3 level in patients with hypothyroidism

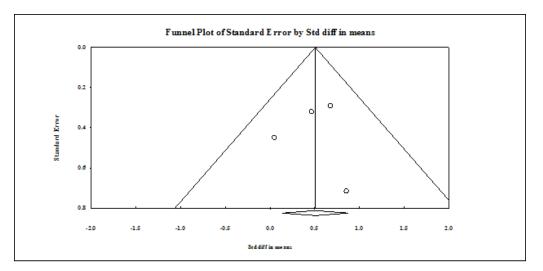


Figure 6. Publication bias chart of the effects of the herbal medicines on FT3 level in patients with hypothyroidism

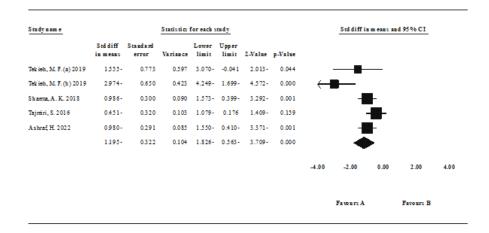


Figure 7. Forest plot of the effects of the herbal medicines on TSH level in patients with hypothyroidism

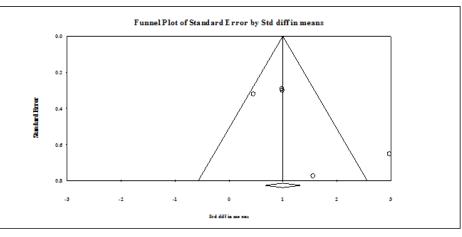


Figure 8. Publication bias chart of the effects of the herbal medicines on TSH level in patients with hypothyroidism

Discussion

This systematic review and meta-analysis investigated the herbal remedies used in the clinical trials for treating hypothyroidism. The meta-analysis results showed that the herbal medicines used in the reviewed papers significantly increased the T4 level compared to the placebo. Considering the SMD value, it can be stated that the effect size was medium. Although many studies have employed existing resources or even animal models to investigate the effects of herbal medicines on hypothyroidism, few studies have measured these effects in clinical trials. The results also indicated that the herbal medicines significantly reduced the TSH level compared to the placebo. Considering the SMD value, it can be concluded that the effect size was large. Nigella sativa was the most common plant used in the reviewed clinical trials; the positive effects of this plant can be attributed to the presence of thymoquinone, which has antioxidant properties (31) that protect the endocrine tissue against free radical species and contribute to hormonal rebalance (32).

In the same vein, and in confirmation of the role played by Nigella sativa, animal models have also proven the role of Nigella sativa in reversing protective hypothyroidism and improving oxidative stress and thyroid cell damage in hypothyroidism caused by propylthiouracil in rats (31, 33). The study results also demonstrated that the herbal medicines significantly reduced the T3 level compared to the placebo. Considering the SMD value, it can be concluded that the effect size was small. In similar systematic review and meta-analysis by Luo et al. (34) they have been shown that Chinese Herbal Medicine combined with Western Medicine in Hashimoto's thyroiditis had more effective than Western Medicine alone and there were positive effects on FT3 (SMD = 0.59; 95% CI (0.48, 0.71)),

FT4 (SMD = 0.59; 95% CI (0.48, 0.71)), TSH (SMD = -0.97; 95% CI (-1.35, -0.58)). This result is similar to the present study findings. Extensive animal studies, limited clinical trials and one systematic review for Chinese Herbal Medicine, which reported acceptable results in our metaanalysis (especially regarding TSH and T4), can suggest the therapeutic effects and properties of Nigella sativa for Nevertheless, hypothyroidism. more studies on technological innovations that can improve the bioavailability and penetrability of the ingredients of this plant will be very helpful. The exact mechanism by which herbal medicine affects hypothyroidism is not fully understood, but it seems that Nigella sativa (35), ginger (36) and Moringa oleifera Lam (37) may have antioxidant activity and reduce oxidative stress in the thyroid or Ashwagandha have endocrine-stimulating properties that can suppress cortisol levels and boost thyroid function (27). The limitations of this study included the limited number of studies on this subject and the small sample size in the reviewed studies. The present study showed that herbal medicines improved the results of thyroid function tests; their effects on TSH, T3, and T4 were strong, moderate, and mild, respectively.

Acknowledgments

We would like to express our deep gratitude to Professor Reza Alizadeh-Navaei, for his valuable and constructive suggestions during the development of this research. His willingness to give his time so generously has been very much appreciated. We would like to express our great appreciation to Professors of Persian Medicine Faculty of Mazandaran University of Medical sciences for their kind support. Funding: None.

Ethics Approval: Not applicable.

Conflict of Interests: All authors have no conflict of interest to disclosure.

Authors' contribution: All authors contributed to the study conception, design, data collection and first draft of the manuscript. All authors read and approved the final manuscript.

Data availability: Not applicable.

References

- Alam MA, Quamri MA, Sofi G, Tarique BM. Understanding hypothyroidism in Unani medicine. J Integr Med 2019; 17: 387-91.
- Alam MA, Quamri MA. Herbal preparations in the management of hypothyroidism in Unani medicine. Drug Metab Pers Ther 2020; 35.
- 3. Mateo RCI, Hennessey JV. Thyroxine and treatment of hypothyroidism: seven decades of experience. Endocrine 2019; 66: 10-7.
- Shakir MK, Brooks DI, McAninch EA, et al. Comparative effectiveness of levothyroxine, desiccated thyroid extract, and levothyroxine+ liothyronine in hypothyroidism. J Clin Endocrinol Metab 2021; 106: e4400-13.
- Akirov A, Fazelzad R, Ezzat S, Thabane L, Sawka AM. A systematic review and meta-analysis of patient preferences for combination thyroid hormone treatment for hypothyroidism. Front Endocrinol (Lausanne) 2019; 10: 477.
- Rafiuddin M. Study of Qillat-e-Ifraz-e-DarqiyyaIbtidai (primary hypothyroidism) and therapeutic evaluation of Unani formulation in its management. Bangalore: Rajiv Gandhi Uni Health Sci 2011. (https://www.proquest.com/openview/cf519f8cba59df 5d884a56f6eff5ed35/1?pq-

origsite=gscholar&cbl=2026366&diss=y)

- Edward J, Wing FJS. Cecil Essentials of Medicine. 10th ed. Elsevier 2021; pp: 1248.
- Jameson JL, Fauci A, Kasper D, et al. Harrison's Principles of Internal Medicine. 20th ed. McGraw-Hill 2018; pp:2699
- 9. Brown BT, Bonello R, Pollard H, Graham P. The influence of a biopsychosocial-based treatment approach to primary overt hypothyroidism: a protocol for a pilot study. Trials 2010; 11: 1-9.
- Chiovato L, Magri F, Carlé A. Hypothyroidism in context: where we've been and where we're going. Adv Ther 2019; 36: 47-58.

- 11. Hueston WJ. Treatment of hypothyroidism. Am Fam Physician 2001; 64: 1717-24.
- Shivaprasad C, Rakesh B, Anish K, et al. Impairment of health-related quality of life among Indian patients with hypothyroidism. Indian J Endocrinol Metab 2018; 22: 335-8.
- Tian L, Shao F, Qin Y, Guo Q, Gao C. Hypothyroidism and related diseases: a methodological quality assessment of meta-analysis. BMJ Open 2019; 9: e024111.
- Wang Y, Sun Y, Yang B, Wang Q, Kuang H. The management and metabolic characterization: hyperthyroidism and hypothyroidism. Neuropeptides 2022; 97: 102308.
- Wiersinga WM, Duntas L, Fadeyev V, Nygaard B, Vanderpump MP. 2012 ETA guidelines: the use of L-T4+ L-T3 in the treatment of hypothyroidism. Eur Thyroid J 2012; 1: 55-71.
- Azargoon A, Zibaei M. The health system approach to the complementary and alternative medicine. J Res Health 2015; 5: 1-2.
- Luzina KÉ, Luzina LL, Vasilenko AM. (The influence of acupuncture on the quality of life and the level of thyroid-stimulating hormone in patients presenting with subclinical hypothyroidism). Vopr Kurortol Fizioter Lech Fiz Kult 2011: 29-33. [in Russian]
- Ke Lq, Hu Y, Yang K, Tong N. Chinese herbal medicines for hypothyroidism. Cochrane Database Syst Rev 2015: CD008779.
- 19. Tao C. How to give TCM differential treatment for hypothyroidism? J Tradit Chin Med 2008; 28: 231-2.
- 20. Nilakanthan S, Metri K, Raghuram N, Hongasandra N. Effect of 6 months intense Yoga practice on lipid profile, thyroxine medication and serum TSH level in women suffering from hypothyroidism: A pilot study. J Complement Integr Med 2016; 13: 189-93.
- Singh P, Singh B, Dave R, Udainiya R. The impact of yoga upon female patients suffering from hypothyroidism. Complement Ther Clin Pract 2011; 17: 132-4.
- 22. Chauhan VK, Manchanda RK, Narang A, et al. Efficacy of homeopathic intervention in subclinical hypothyroidism with or without autoimmune thyroiditis in children: an exploratory randomized control study. Homeopathy 2014; 103: 224-31.
- Arora P, Goel M. Homoeopathic treatment of young females with subclinical hypothyroidism: A prospective observational study. Homeopathic Links 2022; 35: 260-5.

- 24. Dubey N, Ekta J, Bora GK, Rao BC, Srikanth N. Efficacy and safety of ayurveda interventions for hypothyroidism in 18 to 60 years' age-group: A systematic review protocol. J Res Ayurvedic Sci 2019; 3: 112-16.
- 25. Jadad AR, Moore RA, Carroll D, et al. Assessing the quality of reports of randomized clinical trials: is blinding necessary? Control Clin Trials 1996; 17: 1-12.
- 26. Tekieh MF, Esfahanian F, Emadi F, Gholami M, Emaratkar E. Effect of Nigella sativa on thyroid function in patients with hypothyroidism treated with levothyroxine: a triple-blind randomized controlled trial. Med Sci 2019; 23: 606-14.
- Sharma AK, Basu I, Singh S. Efficacy and safety of ashwagandha root extract in subclinical hypothyroid patients: A double-blind, randomized placebocontrolled trial. J Altern Complement Med 2018; 24: 243-8.
- 28. Tajmiri S, Farhangi MA, Dehghan P. Nigella Sativa treatment and serum concentrations of thyroid hormones, transforming growth factor β (TGF- β) and interleukin 23 (IL-23) in patients with Hashimoto's thyroiditis. Eur J Integr Med 2016; 8: 576-80.
- 29. Ashraf H, Heydari M, Zarshenas MM, et al. Efficacy of ginger supplementation in relieving persistent hypothyroid symptoms in patients with controlled primary hypothyroidism: A pilot randomized, doubleblind, placebo-controlled clinical trial. Evid Based Complement Alternat Med 2022; 2022: 5456855.
- Alam MA, Quamri MA, Haider N. Efficacy and safety of Barg-e-Sahajna (Moringa oleifera Lam.) in primary hypothyroidism. Drug Metab Pers Ther 2021; 37: 21-6.

- 31. Avci G, Ulutas E, Ozdemir V, Kivrak I, Bulbul A. The positive effect of black seed (Nigella sativa L.) essential oil on thyroid hormones in rats with hypothyroidism and hyperthyroidism. J Food Biochem 2022; 46: e13801.
- Wani JA, Tsagkaris C, Majid S, et al. Chapter 9 -Therapeutic effects of Nigella sativa on hormonal dysfunctions. InBlack Seeds (Nigella Sativa), Elsevier 2022; pp: 217-38.
- 33. Khalawi AA, Al-Robai AA, Khoja SM, Shaker A. Can Nigella Sativa oil (NSO) reverse hypothyroid status induced by PTU in rat? biochemical and histological studies. Life Sci J 2013; 10: 1-5.
- 34. Tao YX, Li Q, Li CC, Huo JJ. Efficacy of Chinese medicine in the adjuvant treatment of Hashimoto's thyroiditis with hypothyroidism: a systematic review and meta-analysis. Biotechnol Genet Eng Rev 2023: 1-27.
- Xiong X, Che CT, Borrelli F, Moudgil KD, Caminiti G. Evidence-based TAM classic herbal formula: From myth to science. Evid Based Complement Alternat Med 2017; 2017: 9493076.
- Al-Amoudi WM. Toxic effects of Lambda-cyhalothrin, on the rat thyroid: Involvement of oxidative stress and ameliorative effect of ginger extract. Toxicol Rep 2018; 5: 728-36.
- Kou X, Li B, Olayanju JB, Drake JM, Chen N. Nutraceutical or pharmacological potential of moringa oleifera lam. Nutrients 2018; 10: 343.